
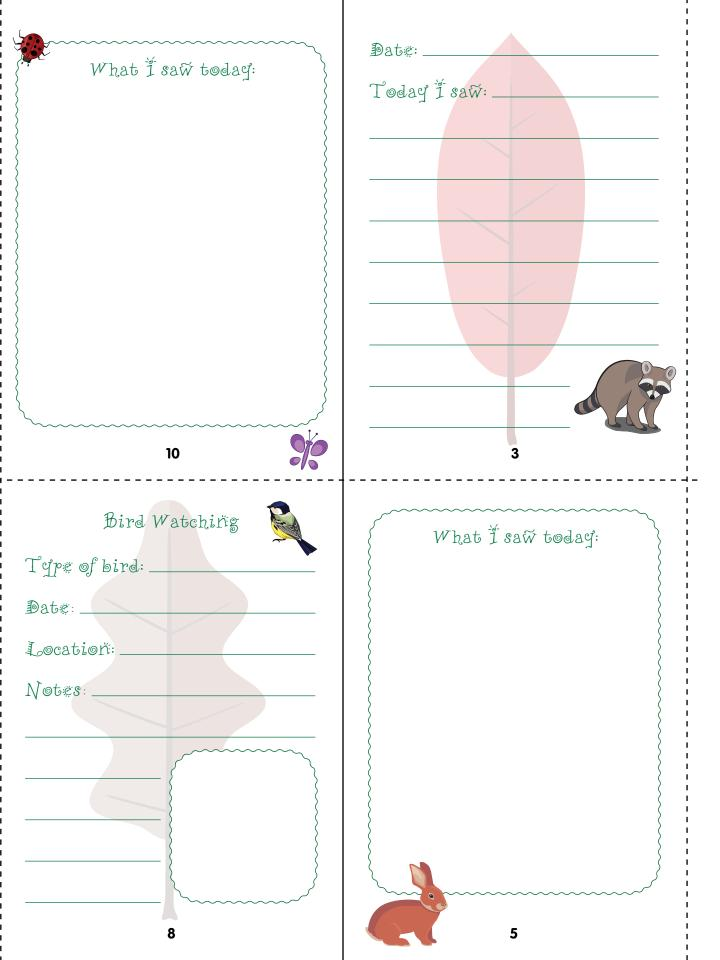

- 1. Cut out the pages on the dotted lines.
- 2. Place pages 6 and 7, 4 and 9, and 2 and 11 face up.
- 3. Place pages 6 and 7 on top, pages 4 and 9 in the middle and pages 2 and 11 on the bottom.
- 4. Fold along the center line.
- 5. Make sure all the pages are in the correct order, then staple the pages at the staple marks.











GES Please remove carefully at fold carefully at fold remove carefully at fold

Yo

My Nature Notebook

You can make this booklet to keep a record of what you find in your backyard or favorite park. The ruler on the back cover can come in handy if you want to measure how big something is.

Need some ideas about what to include? Write down or draw what you see. Describe sounds and smells and how things feel. Tape or glue in photos, leaf and bark rubbings, or pressed leaves and flowers. Be sure to write down when and where you make your discoveries.

